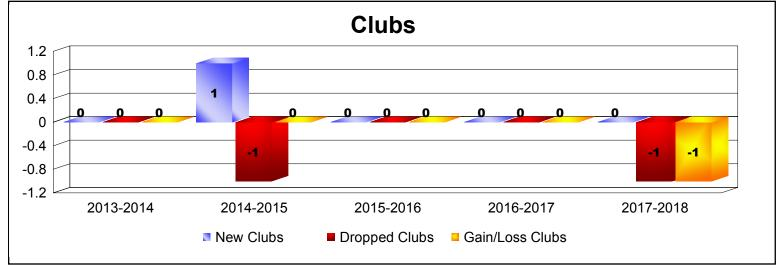
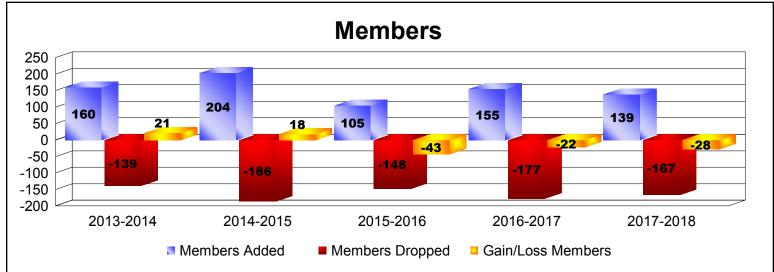
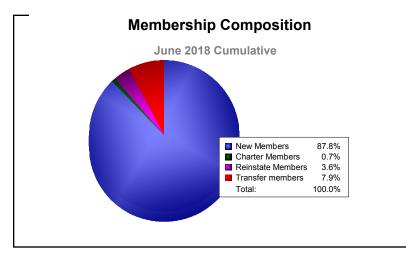
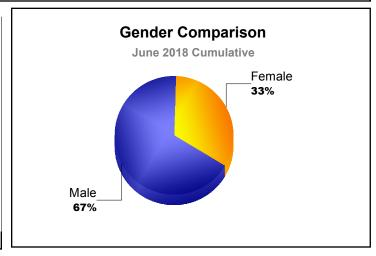
District 201T1 As of June 2018 Cumulative

Year	New Clubs	Dropped Clubs	Gain/ Loss Clubs	New Members	Charter Members	Reinstate Members	Transfer Members	Total Member Added	Total Members Dropped	Gain/ Loss Members
2013-2014	0	0	0	148	0	0	12	160	-139	21
2014-2015	1	-1	0	164	22	4	14	204	-186	18
2015-2016	0	0	0	96	1	2	6	105	-148	-43
2016-2017	0	0	0	141	2	4	8	155	-177	-22
2017-2018	0	-1	-1	122	1	5	11	139	-167	-28
Average	0	0	0	134	5	3	10	153	-163	-11









MBR0065 Page 1 of 1 8/27/2018 9:22:56AM